PosterGarden
Smart. Sturdy. Simple. Portable Displays
630 NW 14th Avenue
Portland, Oregon 97209
800.707.0204
888.371.4716 fax
www.postergarden.com

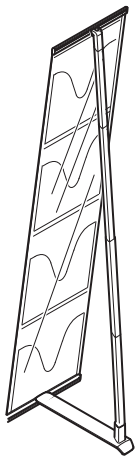

Assembled View

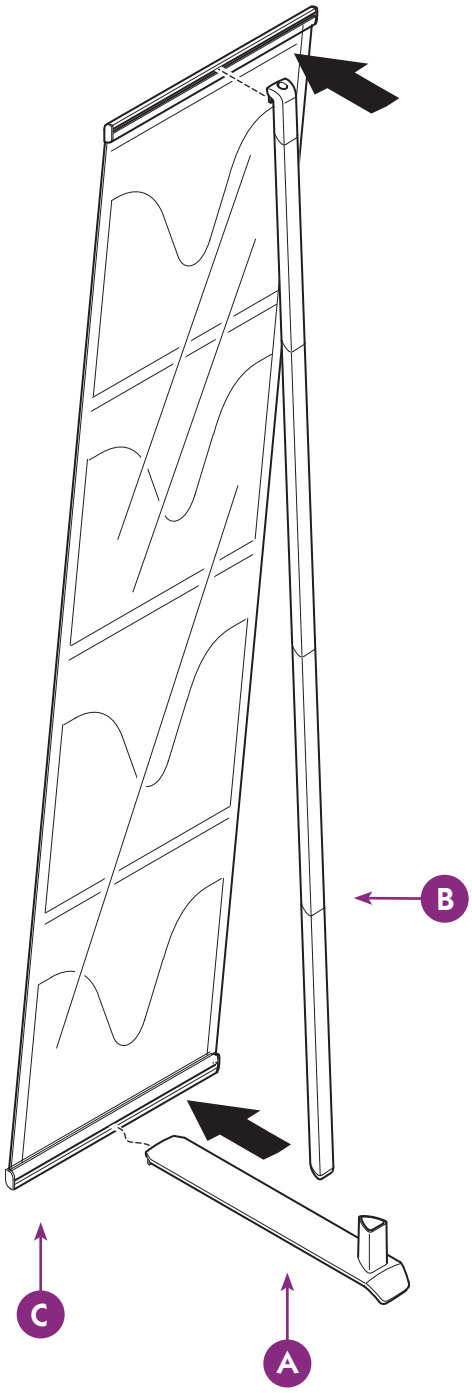

Setup Instructions

Step 1: Hook the foot (A) into the center of the base by inserting the metal tab on the foot into the groove on the base.

Step 2: Assemble the Pole.

Step 3: Step on the foot to hold it in place (D) as you insert the tab on the top of the pole into the top profile – make sure its securely in the groove.

Parts

A .....Aluminum Foot
B.....Four Part Pole
C.....Base

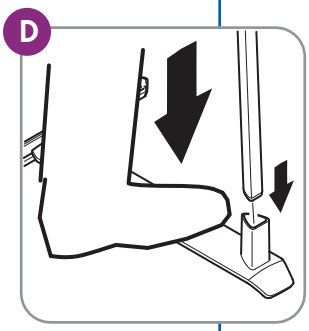

Single Alisma Brochure Rack